

BUCK

Wall washer optic WW Lens focal optic LFO Micro downlighters MD

BUCK GmbH

Taunstor 1 60310 Frankfurt am Main office@bucklicht.de www.buck.lighting tel +49.731.950.32.330

Copyright © 2020 BUCK Edition: 3







BUCK is a company with 26 years of lighting experience. Ever since the first days, BUCK has been oriented to high quality illumination and application and promotion of good design through all the aspects of the work.

Ş

INNOVATION

 Θ

DESIGN

Innovative products and lighting design solutions create a feedback loop in improvement of existing and application of new production technologies, further leading to more innovation in more efficient and extraordinary lighting applications.

Design is one of key words explaining the essence of BUCK's way of work. It relates both to application of original industrial design of luminaires and to consulting and application of those products in lighting design. Lighting design has grown to a respectable and important branch, making professionals in this field a driving force for luminaire producers, always looking out for more beautiful, efficient and original lighting products for creation of a unique lighting experience.



Besides applying the available technology in our production, we are proud to improve it one-step at the time, especially in the fields of ease of installation, optical efficiency, application of LED and thermal management, which are our point of particular interest.

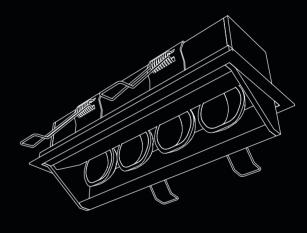


It is with great confidence that we can state that our products provide significant savings due to their longevity (additionally secured by our 5 year warranty), energy efficiency and reliability of luminaires and lighting systems. During the exploitation period they require little or no maintenance, reducing the additional costs to minimum.

SAVINGS

WW Wall washing component is based on reflectors with complex- surface micro- facet technology. The reflectors ensure high uniformity in lighting distribution on plane with characteristic elongation in vertical direction. Precise cut off eliminating glare in adjacent areas.





MICRO WW

Dimensions A/B/H Finish Luminaire luminous flux (t_=25°) Total power Luminaire efficiency Light colour temperature CRI Light beam angle LED service life Power supply Control gear

194/70/126, 354/70/126, 514/70/126 mm epoxy polyester powder coating 925-4488lm 9-45W 100-103 lm/W 4000K/DYW and other >80 85°/90° 50.000h L80B10/SCDM3 220- 240V, 50- 60Hz ECG, DALI



SYSTEMS

SUSPENDED LUMINAIRES: DUAL S WW, PRIMA S WW/S CEILING MOUNTED LUMINAIRES: PRIMA S WW CEILING RECESSED LUMINAIRES: INSERT S TLS WW

DUAL S WW

Dimensions A/B/H Finish

Luminaire luminous flux (t_=25°) Total power Luminaire efficiency Light colour temperature CRI LED service life Power supply Control gear

846/60/136, 1126/60/136, 1406/60/136, 2248/60/136mm anodisation in natural aluminium colour or epoxy polyester powder coating 4918- 13115lm 37- 98W 134 lm/W 4000K/DYW and other >80 50000h L80B10/SCDM3 220-240V, 50-60Hz ECG, DALI



INSERT S TLS WW

PRIMA S WW

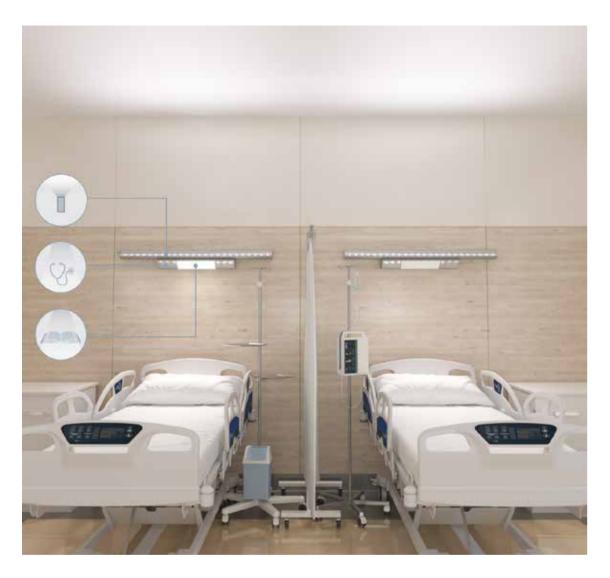
PRIMA S WW / INSERT S TLS WW

Dimensions A/BH Finish

Luminaire luminous flux (t_=25°) Total power Luminaire efficiency Light colour temperature CRI LED service life Power supply Control gear

846/60/136, 1126/60/136, 1406/60/136, 2248/60/136mm anodisation in natural aluminium colour or epoxy polyester powder coating 2081-5549lm 19-51W 109 lm/W 4000K/DYW and other >80 50.000h L80B10 / SCDM3 220- 240V, 50- 60Hz ECG, DALI





QUARTZ BHU

Dimensions A/B/H Finish Luminaire luminous flux (t_=25°) Total power Luminaire efficiency Light colour temperature CRI LED service life Power supply Control gear


1200/120/155mm epoxy polyester powder coating 6836lm 78W 88lm/W 4000K/DYW and other >80 50000h L80B10/SCDM3 220-240V, 50-60Hz ECG, DALI

QUARTZ

Dimensions A/B/H Finish Luminaire lum<mark>inous flux (t</mark>_=25°) Total power Luminaire efficiency Light colour temperature CRI LED service life Power supply Control gear

280/127/57, 560/12<mark>7/57, 840/127/57, 1120/127/57, 1400/127/57</mark>mm, 2<mark>244/127/57</mark>mm epoxy polyester powder coating 1071- 8571lm 13,5-107W 80 lm/W 4000K/DYW and other >80 50000h L80B10/SCDM3 220- 240V, 50- 60Hz ECG, DALI





LFO Lens made of PMMA, retracted from the bottom surface of the luminaire, emitting light through perforation on the surface. Retraction from the perforation enables invisibility of the light source, providing full visual comfort. Light from nowhere.



ΡΙΚΟ

Dimensions Ø/H	60/89 mm
Finish	epoxy polyester powder coating
Luminaire luminous flux (t _a =25°)	240lm
Total power	4,7W
Luminaire efficiency	51lm/W
Light colour temperature	4000K
CRI	>80
Light beam	60°
LED service life	50000h L80B10/SCDM3
Power supply	220- 240V, 50- 60Hz
Power supply	220- 2409, 50- 60Hz
Control gear	ECG, DALI

PIKO C / PIKO S


Dimensions Ø/H Finish Luminaire luminous flux (t_a=25°) Total power Luminaire efficiency Light colour temperature CRI Light beam LED service life Power supply Control gear

45/500 mm epoxy polyester powder coating 240lm 4,7W 51lm/W 4000K >80 60° 50000h L80B10/SCDM3 220- 240V, 50- 60Hz ECG, DALI





PIKO S



MATRIX

Dimensions A/B/H Finish

Luminaire luminous flux (t_a=25°) Total power Luminaire efficiency Light colour temperature CRI LED service life Power supply Control gear 595/595/30mm anodisation in natural aluminium colour or epoxy polyester powder coating 3289lm 47W 70 lm/W 4000K >80 50.000h L80B10/SCDM3 220- 240V, 50- 60Hz ECG, DALI





INDIRECT

DIRECT

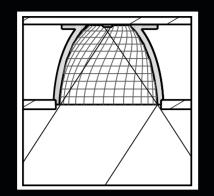
MINI VELA 1 PIKO

Dimensions A/B/H1/H2	
Finish	ep
Luminaire luminous flux (t _a =25°)	
Total power	
Luminaire efficiency	
Light colour temperature	
CRI	
LED service life	
Power supply	
Control gear	

1520/168/13/44mm epoxy polyester powder coating 8010lm 85W 94lm/W 4000K >80 50000h L80B10/SCDM3 220-240V, 50-60Hz ECG, DALI



Light beam angles



MD Micro downlighter reflectors with complex surfaces geometry of micro facets allow precise shaping of light beam. Angles of direct light beam and light reflected from reflector are almost perfectly aligned, providing sharp cut off for full visual comfort (UGR < 19).




75°

55°









35°

19




MICRO

Dimensions Ø/H	60/
Finish	epoxy poly
Luminaire luminous flux (t _a =25°)	
Total power	
Luminaire efficiency	
Light colour temperature	4
CRI	
Light beam	
LED service life	500
Power supply	
Control gear	

60/95, 60/87, 60/82 mm epoxy polyester powder coating 483-537lm 5W 97-107lm/W 4000K/DYW and other >80 35°/55°/75° 50000h L80B10/SCDM3 220- 240V, 50- 60Hz ECG, DALI

MICRO C / MICRO S


Dimensions Ø/H Finish Luminaire luminous flux (t_a=25°) Total power Luminaire efficiency Light colour temperature CRI Light beam LED service life Power supply Control gear 45/500 mm epoxy polyester powder coating 483-537lm 5W 97-107lm/W 4000K/DYW and other >80 35°/55°/75° 50000h L80B10/SCDM3 220- 240V, 50- 60Hz ECG, DALI



MICRO MD1 | MICRO MD2 | MICRO MD4 | MICRO QUADRO | MICRO MD8

Dimensions A/B/H Finish Luminaire luminous flux (t_a=25°) Total power Luminaire efficiency Light colour temperature CRI Light beam LED service life Power supply Control gear 58/58/60, 100/58/60, 180/58/60, 100/100/60, 340/58/60mm epoxy polyester powder coating 483- 3111lm 5-31W 97-100lm/W 4000K/DYW and other >80 35°/55°/75° 50000h L80B10/SCDM3 220- 240V, 50- 60Hz ECG, DALI





٠

.

ASTERISK

Dimensions A/B/H Finish Luminaire luminous flux (t_a=25°) Total power Luminaire efficiency Light colour temperature CRI Power supply Control gear 595/595/20mm, 1195/295/20mm epoxy polyester powder coating 3500lm 24W 146lm/W 4000K/DYW and other >80 220- 240V, 50- 60Hz ECG, DALI

• •





DUAL S MD

Dimensions A/B/H Finish Luminaire luminous flux (t_=25°) Total power Luminaire efficiency Light colour temperature CRI Light beam LED service life Power supply Control gear

846/60/110, 1126/60/110, 1406/60/110, 2248/60/110mm anodisation in natural aluminium colour or epoxy polyester powder coating 4787- 13345lm 36-94W 133-142lm/W 4000K/DYW and other >80 35°/55°/75° 50000h L80B10/SCDM3 220- 240V, 50- 60Hz ECG, DALI

INSERT S TLS MD / PRIMA S MD

All

(Adda))

(Add)

Dimensions A/B/H Finish

240

Citle .

in.

della

de

Luminaire luminous flux (t_=25°) Total power Luminaire efficiency Light colour temperature CRI Light beam angle LED service life Power supply Control gear



30

INSERT S TLS MD



60

Calo

200

846/60/110, 1126/60/110, 1406/60/110, 2248/60/110mm anodisation in natural aluminium colour or epoxy polyester powder coating 1949- 5778lm 18-49W 108-118 lm/W 4000K/DYW and other >80 35°/55°/75° 50.000h L80B10/SCDM3 220- 240V, 50- 60Hz ECG, DALI



HUMAN CENTRIC LIGHT

The approach to artificial illumination imitating the particularities of natural light, change of light colour temperature and intensity in the closed space as if it were open is commonly known as Humancentric light. The daytime cycle is known to influence human biorhythm, and by approaching the quality of artificial lighting to certain natural light qualities, great benefits to well- being are noted. This relates especially to senior citizens in nursing homes who spend a lot of time indoors, with deteriorated neurologic and ophthalmologic sensitivity and some types of neurological patients. Application of humancentric light also helps recovering patients in faster recovery, preventing sleep and other disorders related to natural light deprivation.

DYNAMIC WHITE





By combining luminaires and lighting control systems, you can create various light scenarios in a single space.